



# <u>Supplier Invoice Date in Payment Advice – 1.0</u>



# Alpha Automation Pvt. Ltd.

#### **Head Office**

104-The Grand Apurva, Nr. Hotel Fortune Palace,

Nr. Digjam Circle, Airport Road - JAMNAGAR -Gujarat (India)

Phone No.: +91-288-2713956/57/58, 9023726215/16, 9099908115, 9825036442

Email : mail@aaplautomation.com

#### **Branch Office**

Rajkot : 807-Dhanrajni Complex, Nr. Hotel Imperial Palace, Dr. Yagnik

Road, RAJKOT (Gujarat).

**Gandhidham**: 92-GMA Building, 2nd Floor, Plot No. -297, Sector-12B.

GANDHIDHAM (Gujarat)



© 2020 Alpha Automation Pvt. Ltd. All rights reserved.

Tally, Tally 9, Tally9, Tally.ERP, Tally.ERP 9, Shoper, Shoper 9, Shoper POS, Shoper HO, Shoper 9 POS, Shoper 9 HO, Tally Developer, Tally. Server 9, Tally Developer, Tally. Developer 9, Tally.NET, Tally Development Environment, Tally Prime, TallyPrimeDeveloper, Tally Prime Server, Tally Extender, Tally Integrator, Tally Integrated Network, Tally Service Partner, Tally Academy & Power of Simplicity are either registered trademarks or trademarks of Tally Solutions Pvt. Ltd. in India and/or other countries. All other trademarks are properties of their respective owners.

Version: Alpha Automation Pvt. Ltd. / Supplier Invoice Date in Payment Advice/1.0/ Dec-2020



# Supplier Invoice Date in Payment Advice – 1.0

## Introduction

• With This Add-on User get facilities to Print Supplier Invoice Date in Payment Advice.

# **Benefits**

• User Can Print Supplier Invoice Date in Payment Advice.

## What's New?

• Compatible with Tally Prime

# **Important!**

Take back up of your company data before activating the Add-on.

Once you try/purchase an Add-on, follow the steps below to configure the Add-on and use it.

#### Installation

- 1. Copy the TCP file in TallyPrime Folder.
- 2. Gateway of Tally → F1 (Help) → TDL & Add-on → F4 (Manage Local TDL) → Select Yes in Load TDL on Startup and give the file name of TCP File. After pressing the Enter Key will show TDL Status which should be as Loaded.

### System requirements:

No additional hardware / software infrastructure is required for executing and operation this applications module

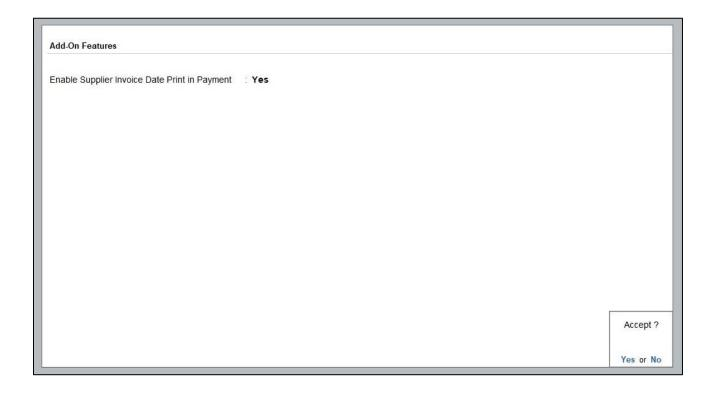


#### 1. Activate the Add-on.

# For TallyPrime Release 1.0

Go to Gateway of Tally → F1: Help → TDL & Add-On → F6: Add-On Features. Alternatively, you may press CTRL + ALT + T from any menu to open TDL Management report and then press F6: Add-On Features

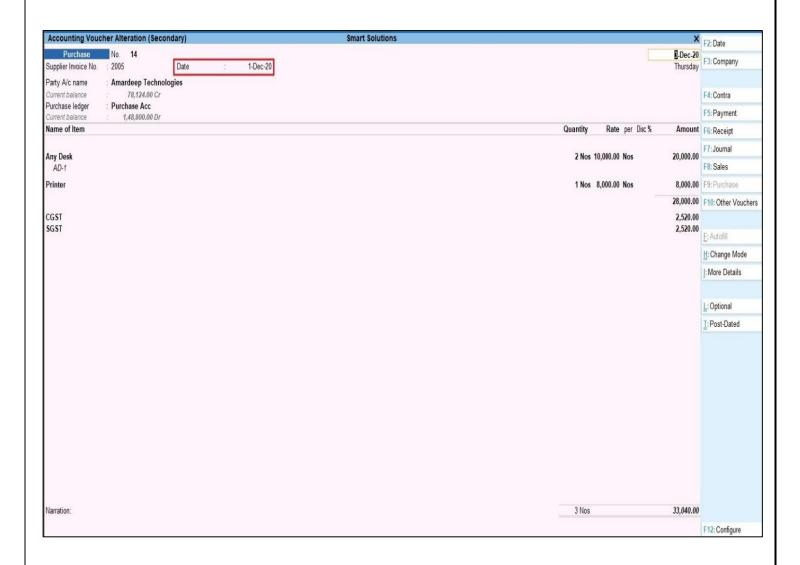
Set "Yes" to the option "Enable Supplier Invoice Date Print in Payment?"





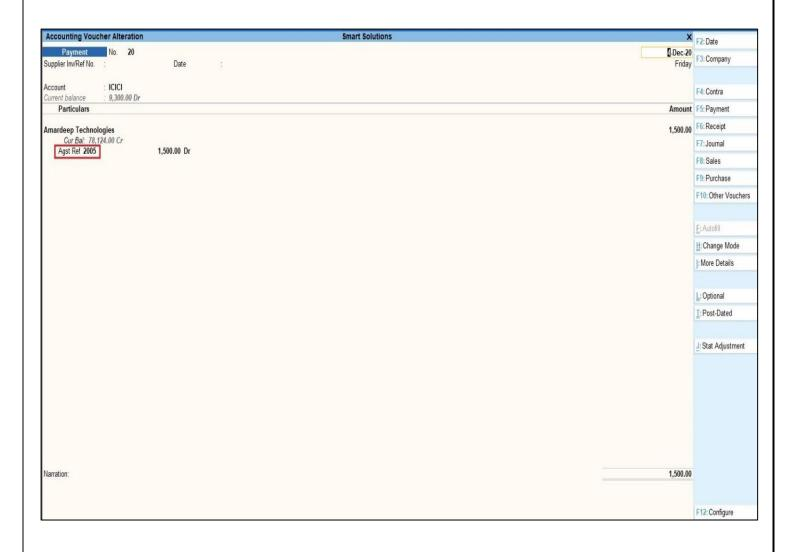
#### **Detailed User Guide:**

# 1. Gateway of Tally $\rightarrow$ Vouchers $\rightarrow$ Purchase (F9)



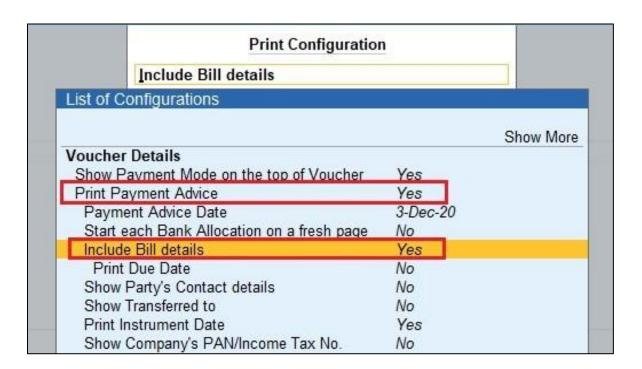


# 2. Gateway of Tally $\rightarrow$ Vouchers $\rightarrow$ Payment (F5).





3. Print (Alt + P)  $\rightarrow$ Set "Yes" to the option "Print Payment Advice?" and "Include Bill Details?"





# 4. Supplier Invoice Date Print in Payment Advice as Shown below:



#### **Smart Solutions**

102, Grand Apurva Complex, Nr. Fortune Palace Hotel, Opp., Ketan Electronics Jamnagar, 361001 State Name: Gujarat, Code: 24 Contact: 52964321,9825098442

Contact: 52964321,9825098442 E-Mail: aaplautomation@gmail.com

#### Payment Advice

M/s. Amardeep Technologies

Date: 3-Dec-20

Gujarat -

Dear Sir/Madam,

Please find below the payment details.

Bill Ref.	Bill Date	Supplier Inv. Date	Amount
Agst Ref / 2005	3-Dec-20	1-Dec-20	1,500.00
	Nett Amount		₹ 1,500.00

Payment Details						
Payment Mode	Instrument Details	Is sued From	Amount			
Cheque	No.: bsjhfgbsu Dt: 4-Dec-20	ICICI	1,500.00			
	8	Total	₹ 1,500.00			

Kindly acknowledge the receipt.

Thanking You

Authorised Signatory Receiver's Signature



# FAQ

# Which version/release of TallyPrime does the add-on support?

This add-on will work only from Tally Prime Release 1.0 onwards.

# How will I get support for this add-on?

For any functional support requirements please do write to us on mail@aaplautomation.com or call us at +91-288-2713956/57/58, +91-9023726215/16, 9099908115, 9825036442.

# If I need some enhancements / changes to be incorporated for the add-on, whom should I contact?

Please to write to us on <u>mail@aaplautomation.com</u> with your additional requirements and we will revert to you in 24 hours.

#### Will new features added be available to us?

We offer one year availability of all support and new features free of cost. After one year, nominal subscription cost will be applicable to you to continue to get free support and updates.

#### What will happen after one year?

There is no fixed annual charge to be payable mandatory. However if any changes are required in our Add-On to make compatible with New Release of TallyPrime then the modification Charges will be applied.

# I am using a multi-site. Can I use the same Add-on for all the sites?

No, one Add-on will work only for 1 site. You need to purchase again if you want to use the same Add-on for more sites.

## TDL Management screen shows errors with the Add-on. What do I do?

Check whether the error is because of the Add-on or because of clashes between 2 TDLs (An add-on is also a TDL). In case of clashes, disable one or more TDLs and check which TDL has the error. If the Add-on has a problem, you can report it to us.



My Tally went into educational mode after installing the add-on. What do I do? Go into Gateway of Tally  $\rightarrow$  Press F1 (Help)  $\rightarrow$  TDL & Add-on  $\rightarrow$  Press F4 and remove the Add-on from the list and Restart Tally.